CARE PUMP

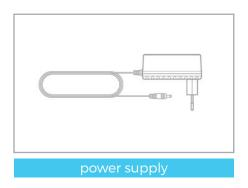


Number of chambers	6
Max. pressure [mmHg]	220
Number of proprietary therapeutic pre-programs	6
Smart gradient' function	(mmHg, %, final pressure)
Precise regulation of pressure and time	in steps of 1, 5 or 10
Setting of individual pressure in each chamber	included
Number of independent channels	1
Adjustment of the speed of the treatment	1-5
Cuffs	overlapping system
Display	7" TN Icd color touch screen
Weight [kg]	2,8
Dimensions [mm]	290x130x130
Power supply	battery 21VDC/1A
Estimated battery life from full charge	4 h*
Warranty	l year

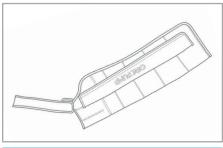
*test carried out using the "Warm-up, prevention" program and the pressure of 100 mmHg

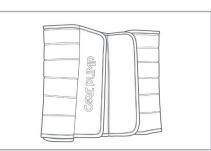
Accessories

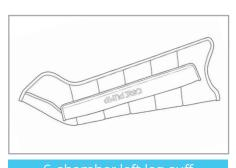
Included:



Optional:







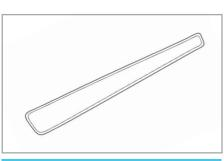
CPARM6T

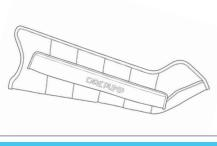
6-chamber waist cuff

CPWAIST6T

CPLEG6TL





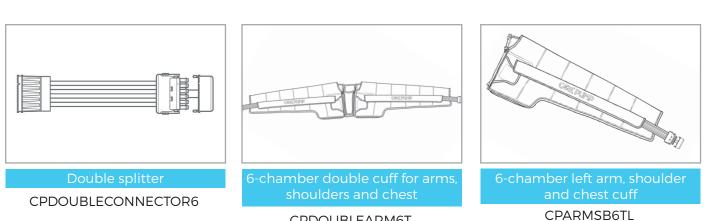


CPLEG6TR

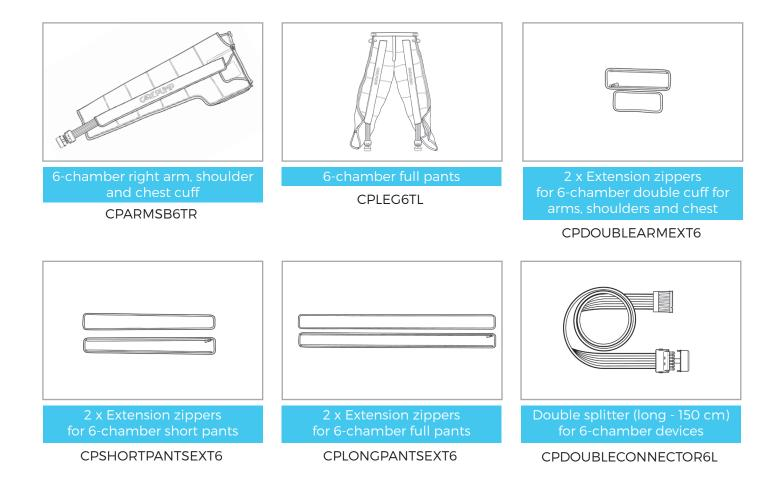


CPSHORTPANTS6T

CPLEGEXT6



CPDOUBLEARM6T



Therapeutic pre-programs



Gradient	0 mmHg
Time	60 min.
Hold	2 s
Interval	2 s

regeneration, wellness

2.

3.

4.

5.

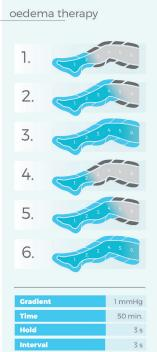
6.

Grad

post-injury therapy



Gradient	4 mmHg
Time	30 min.
Hold	2 s
Interval	2 s



all-chamber massage



mixed mode

Possibility of combining any therapeutic pre-programs and selecting the number of repetitions for each of them.

4 mmHg

45 min.

2 s

2 s

DS_EN_CPMOVE6_02