

CARE PUMP

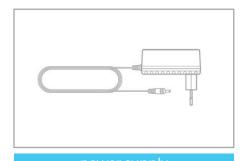


Number of chambers	4
Max. pressure [mmHg]	220
Number of proprietary therapeutic pre-programs	6
Smart gradient' function	(mmHg, %, final pressure)
Precise regulation of pressure and time	in steps of 1, 5 or 10
Setting of individual pressure in each chamber	included
Number of independent channels	1
Adjustment of the speed of the treatment	1-5
Cuffs	overlapping system
Display	7" TN Icd color touch screen
Weight [kg]	2,5
Dimensions [mm]	290x130x130
Power supply	battery 21VDC/1A
Estimated battery life from full charge	4 h*
Warranty	1 year

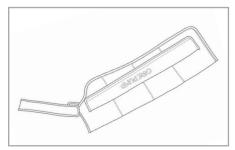
^{*}test carried out using the "Warm-up, prevention" program and the pressure of 100 mmHg

Accessories

Included:

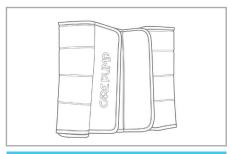


Optional:



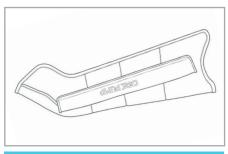
/-chambor arm cuff

CPARM4T



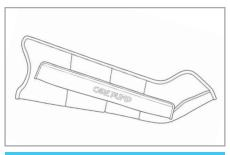
4-chamber waist cuff

CPWAIST4T



4-chamber left leg cuff

CPLEG4TL



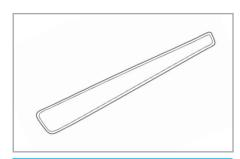
4-chamber right leg cuff

CPLEG4TR



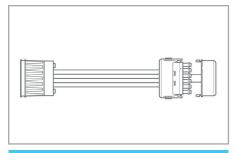
4-chamber short pants

CPSHORTPANTS4T



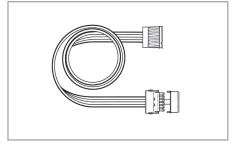
Extension zipper

CPLEGEXT4



Double splitter

CPDOUBLECONNECTOR4



Double splitter (long - 150 cm

CPDOUBLECONNECTOR4L



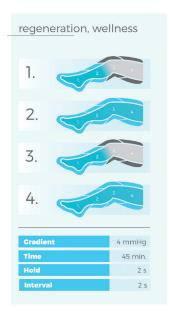
2 x Extension zippers for 4-chamber short pants

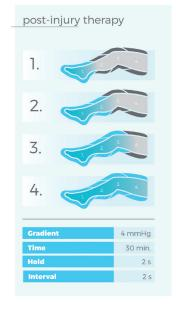
CPSHORTPANTSEXT4

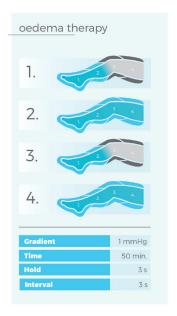
Therapeutic pre-programs

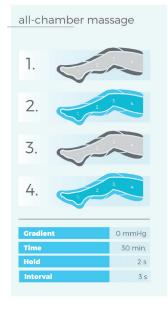












Possibility of combining any therapeutic pre-programs and selecting the number of repetitions for each of them.